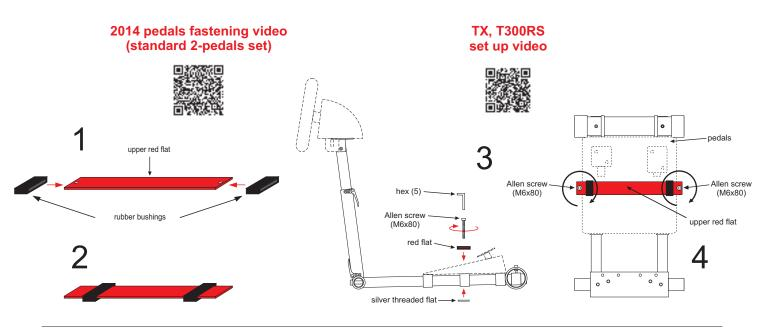
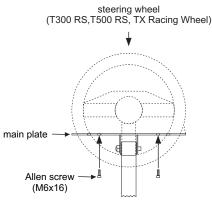



Please visit our YouTube channel for all the set up videos at: http://www.youtube.com/user/wheelstandpro





Drive 2 M6x16 Allen screws to connect the steering wheel (T300RS, T500 RS and TX Racing Wheel) with the main plate (without shifter plate - see set up video).



Place your T3PA pedals in the centre of the stand and drive 1 Allen screws (M6x50) to fix it firmly. Allen screw (M6x50) is for G27 and T3PA pedals only.

PLEASE ALSO SEE CONSTRUCTOR'S TIPS: http://www.wheelstandpro.com/contips.html

Tightening the screws too much can cause damage to the wheel and pedals.

www.wheelstandpro.us